2 SERIES HAL INT

ADJUSTABLE

Our smallest aperture family of pin-hole fixtures offers high-output illumination for high-drama design statements in discerning residential, retail, and hospitality environments.

PROJECT NAME: TYPE:







ORDERING INFORMATION

FITTING RATING	FLANGE FINISH	INSTALL TYPE	CEILING THICKNESS	POWER SUPPLY	EFFECTS DEVICE	FLANGE CONFIGURATION
2RA Round 1 IP10	WH White	EX Export	0 3mm - 13mm	INTERNATIONAL (120V - 240V)	Standard Effects Device	F Flange Overlay
Expanded Dry / Damp	AG Satin Silver IG Industrial Gray	Dr Export	1 13mm - 20mm 2 20mm - 32mm	LVH Low Voltage Halogen* *(Fitting ships with MR16 socket,	04 Soft Focus Lens	(No Applique) G Zero Sightline - Gypsum
Princle 2SA Square Expanded *(Lens sealed in place)	AU Cashmere Gold AB Architectural Bronze BB Burnt Bronze BK Black SS Stainless Steel*		3 32mm - 51mm 4 51mm - 76mm	power supply not provided I MVH Mains Voltage Halogen* *(Fitting ships with GU10 socket, power supply not provided)	Optional Effects Device 00 No Lens* *(Not available for IP64 wet location) 01 Linear Spread Lens 02 Honeycomb Louver* *(Not available for IP64 wet location) 03 Clear Glass Lens 05 Frosted Glass Lens 09 Ultra Violet Lens 26 Frosted Linear Spread Lens* *(Not available for IP64 wet location)	(1.57mm Appliqué)* *(Not available for IP64 wet location) P Zero Sightline - Plaster (3.18mm Applique)* *(Not available for IP64 wet location)

(WH) White Powder Coat	(AG) Satin Silver Powder Coat	(IG) Industrial Gray	(AU) Cashmere Gold Powder Coat	(AB) Architectural Bronze	(BB) Burnt Bronze Powder Coat	(BK) Black Powder Coat	(SS) Stainless Steel	(CH) Chrome	(MB) Matte Bronze	(PB) Polished Bronze

Powder Coat

PART NUMBER NOTES

- Fitting ships as e.g. 2RA1-WH-EX-1-LVH04
- Appliqué s'hips with fitting

ACCESSORIES

ALTERNATE EFFECTS DEVICES

□ LSL-2 Linear Spread Lens
□ HCL-2 Honeycomb Louver*

*(Not available for IP64 wet location)

□ CGL-2 Clear Glass Lens
□ SFL-2 Soft Focus Lens
□ FGL-2 Frosted Glass Lens
□ UVL-2 Ultra Violet Lens

□ **FLSL-2** Frosted Linear Spread Lens*

*(Not available for IP64 wet location)

ROUTER TOOL GUIDE (IP10 Dry / Damp locations only)

Recommended for Zero-Sightline installations in wood ceilings. Must Specify **F** Flange Configuration

□ DLA-RTG-2S-RD Tool, router guide; reusable

ADJUSTMENT TOOL

One included with every four fittings.

☐ T00L-HEX-050



2 SERIES HAL INT ADJUSTABLE

DOWNLIGHT FITTING

Hot-aim adjustment from below up to 45° tilt and 357° rotation, faceplate conceals adjustment mechanisms.

ADJUSTABLE YOKE

Adjustable yoke allows for quick exchange of lamp and effects devices. Accommodates up to 2 effects devices.

TILT GUIDE

Features adjustment angles and allows for pre-aiming prior to insertion of fitting.

EFFECTS DEVICES

Soft Focus Lens standard; effects device must be specified. Lens is sealed in aperture in IP64 Wet location fitting. Secondary effects

O FITTING PLATE

Features removable faceplate providing access to adjustment mechanisms. Rare Earth magnets secure faceplate firmly to fitting mechanism and do not degrade over time.

- IP10 Dry / Damp Location: Thickness measures 1.5mm
- IP64 Wet Location: Sealed aperture and integral silicone gasket. 4.3mm return, installed as flange overlay only.

0 DOWNLIGHT FITTING ADAPTER

Included with fitting and required for installation. Uses (2) #6-32 flat-head screws with varying lengths to accommodate ceiling depth. Installed after ceiling is complete. Requires 92mm diameter cutout for flange overlay applications.

RETENTION

Engineered integral ball plungers correspond to fitting adaptor ensuring snug fit against finished ceiling.

TILT CHART

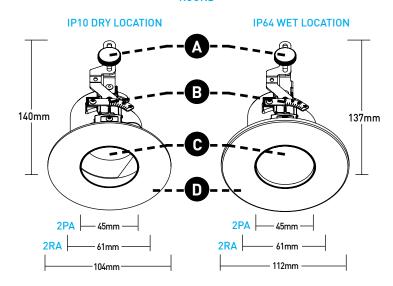
Chart references abbreviated ceiling thickness and use of 1 effects device.

CEILING THICKNESS	≤19mm	≤ 25mm	≤32mm	≤38mm	≤44mm	≤ 50mm
	"-1" adaptor	"-2" adaptor	"-2" adaptor	"-3" adaptor	"-3" adaptor	"-3" adaptor
Available Tilt	45°	44°	41°	35°	35°	33°

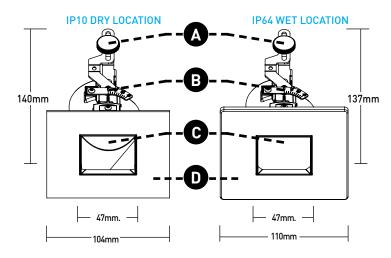
CEILING THICKNESS	≤ 57mm	≤ 70mm	≤76mm	
	"-4" adaptor	"-4" adaptor	"-4" adaptor	
Available Tilt	15°	15°	13°	

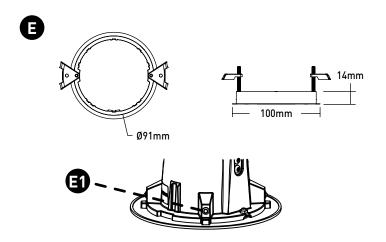
DIMENSIONS / DRAWINGS

ROUND



SQUARE





reserves the right to change or withdraw specifications without prior notice.

pg. 2

2 SERIES HAL INT ADJUSTABLE

ZERO-SIGHTLINE INSTALLATIONS

Zero-Sightline installations available for IP10 Dry / Damp location fittings only. When installed according to manufacturer's instructions and ceiling conditions are met, fitting is flush with the ceiling plane. Consult 2-Series Installation Guidelines for appropriate ceiling cutouts and instructions for proper Zero-Sightline installations.

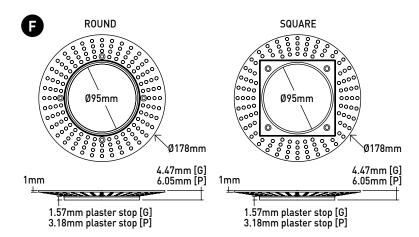
APPLIQUÉ

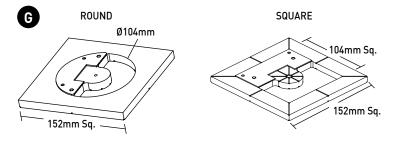
- Specified on Flange Configuration and ships with housing; ships separately on remodel installations.
- For use in sheetrock ceiling applications.
- 1.57mm Appliqué (G Flange Configuration) recommended for gypsum ceiling installations and has plaster stop thickness of 1.57mm. Recommended for painted ceiling applications.
- 3.18mm Appliqué (P Flange Configuration) offers double thick plaster stop of 3.18mm where a heavier application of mud is preferred. Recommended for colorfast and venetian plaster applications. Not recommended for stucco applications.

ROUTER TOOL GUIDE

- Specified separately and used with Flange Overlay configurations.
- For use in wood ceiling applications.
- DLA-RTG-2S-RD or DLA-RTG-2S-SQ required for wood Zero-Sightline ceiling installations.
- Router tool guide is reusable and suitable for multiple fittings.

DIMENSIONS / DRAWINGS







reserves the right to change or withdraw specifications without prior notice.

2 SERIES HAL INT ADJUSTABLE

TECHNICAL

CONSTRUCTION

Downlight Fitting: Steel and aluminum; Painted finishes are granulated powder coat.

Fitting Adaptor: High impact composite and stainless steel.

Appliqué: Zinc alloy.

LAMP

MR-16 halogen and LED; 12-volt GU5.3 base and line / mains GU10 base. To ensure optimal results, it is recommended to specify lamps supplied by Lucifer Lighting. Note: MR-16 LED lamps, other than those listed, must be independently confirmed as compatible by the corresponding lamp manufacturer. Consult factory for assistance.

DIMMING PROTOCOL

Best achieved using a corresponding reverse phase control for electronic transformers and a forward phase control for magnetic transformers. Compatibility and performance may vary between controls and applied loads.

CE Listed for IP10 Dry / Damp and IP64 Wet locations.

Fitting - 1.2 lbs max

LIMITED WARRANTY

Manufacturer's 1-year warranty, from the date of shipment by Seller, on all Lucifer Lighting provided system components. Consult website for full warranty terms and conditions.



reserves the right to change or withdraw specifications without prior notice.