# **FRAXION®3 SLIM LVS**

PROJECT NAME:

TYPE:

Lots of light in an under-the-radar profile, with multiple design and installation options, ideal for corporate offices and retail settings.

# **ORDERING INFORMATION - DOWNLIGHT / HOUSING**

**FIXED** 

SHAPE	TRIM	IM RATING TYPE FLANGEFINISH BAFFLEFINISH CRI/WATTAGEPACKAGE CCT		CCT	OPTIC (UGR)	INSTALL TYPE	CEILING THICKNESS	POWER SUPPLY	MEDIA			
			F	-		-		-		-	LVS	
	M Microflange T Trimless Drywall W Trimless Millwork	1 Dry/Damp 2 Wet* *(Requires provided suction cup to service or aim & focus)	F Fixed	<ul> <li>WH White</li> <li>AG Satin Silver</li> <li>AU Cashmere Gold</li> <li>BB Burnt Bronze</li> <li>BK Black</li> <li>PR Primer</li> <li>00 Trimless <ul> <li>(Required for trimless)</li> </ul> </li> <li>CF Custom Finish* <ul> <li>(Consult Factory)</li> </ul> </li> </ul>	WH White AG Satin Silver AU Cashmere Gold BB Burnt Bronze BK Black PR Primer CF Custom Finish * (Consult Factory)	80511A         80+ CRI, 11 Watts Dlvd. Lumens - 1259           80515A         80+ CRI, 15 Watts Dlvd. Lumens - 1696           80521A         80+ CRI, 15 Watts Dlvd. Lumens - 2304           90515A         90+ CRI, 21 Watts Dlvd. Lumens - 1082           90515A         90+ CRI, 11 Watts Dlvd. Lumens - 1082           90515A         90+ CRI, 15 Watts Dlvd. Lumens - 1457           90521A         90+ CRI, 21 Watts Dlvd. Lumens - 1979           97511A         97+ CRI, 11 Watts Dlvd. Lumens - 950           97515A         97+ CRI, 15 Watts Dlvd. Lumens - 1279           97521A         97+ CRI, 21 Watts Dlvd. Lumens - 1279           97521A         97+ CRI, 21 Watts Dlvd. Lumens - 1738           * INot available for IC housings         WARM DIM           90W15A         90+ CRI, 15 Watts Incandescent Profile Dlvd. Lumens - 1031	24 2400K* *(90+ CRI only) 27 2700K 30 3000K 35 3500K 40 4000K WL 2700K - 1800K WD 3000K - 1800K	10         10°* (>19)           11         10°* (>19)           15         15° (>19)           20         20° (<16)	V IC, Remote W NIC, Remote	1 0.50" - 1.375" 2 1.375" - 2.125"* T 0.50" - 1.375"* * Includes adjustable housing heightbracket, recommended for T-Grid applications)	LVS Low Voltage System	STANDARD MEDIA 04 Soft Focus Lens NL No Lens * *IStandard with 10° optic. Not available for Wet loca- tion, Warm Dim or Airtight Housings) ALTERNATE MEDIA 02 Honeycomb Louver* *INot available for Wet location, Warm Dim or Airtight Housings] 03 Clear Glass Lens * *INot available for Warm Dim) 05 Frosted Glass Lens 14 Wide Distribution Lens* *IRequired and only available for 85° beam spread] 26 Frosted Linear Spread Lens

(WH) White

Powder Coat

(AG) Satin Silver Powder Coat

(AU) Cashmere Gold

(BB) Burnt Bronze Powder Coat Powder Coat (BK)

Black

Powder Coat

# **PART NUMBER NOTES**

• Housing and trim ship as e.g., F3RM1F-WHWH-90S11A2-3V1-LVS





luciferlighting.com

©2024 Lucifer® Lighting Company

As part of its policy of continuous research and product development, the company reserves the right to change or withdraw specifications without prior notice.

[PH] +1-210-227-7329 pg. 1 [FAX] +1-210-227-4967

# **APPLICATION NOTES**

- Lucifer Lighting will not supply a fixture with a POE node or power supply inside the fixture. This allows for easier site install with nodes of 2 or more outputs.
- Consult node manufacturer for maximum remote wiring distances.
- Housing and Fixture feature 18 Gauge wiring.
- Wiring connections are made in the splicing compartment or on the fixture using customer supplied connectors, ex. wire nuts, push-in connectors, or terminal blocks. Confirm node compatibility with factory if it is not listed. Customers are responsible for ensuring POE node drive
- current is set to correct values shown below.
- Customers must ensure voltage range of the proposed POE node encompasses the fixtures complete Vf range, both maximum and minimum. If assistance is required contact LLC rep or factory.

# NODE COMPATIBILITY

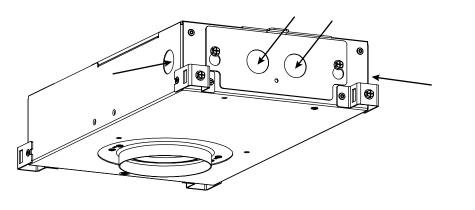
Manufacturer	Model Number
I O C ® Enabling Smart Buildings ™	NP50-60-C-F-5
molex	180996-1001 180996-1002 180996-2001 180996-2002
	1 Channel Node, POE-LN2-1U-E 2 Channel Node, POE-LN2-2U-E 4 Channel Node, POE-LN2-4U-E

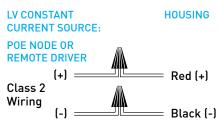
# **DRIVE CURRENT SPECIFICS**

		80S			90S			97S		90	W
	11A	15A	21A	11A	15A	21A	11A	15A	21A	15AD	15AL
Minimum Vf	30.5	30.5	30.5	30.5	30.5	30.5	30.5	30.5	30.5	30.5	30.5
Maximum Vf	39	39	39	39	39	39	39	39	39	39	39
Current mA	250	350	500	250	350	500	250	350	500	350	350
Wattage W	8.2	11.8	17.4	8.2	11.8	17.4	8.2	11.8	17.4	11.8	11.8

# WIRING DIAGRAM AND HOUSING ENTRY/ EXIT POINTS

# **FIXED HOUSING**







luciferlighting.com

©2024 Lucifer® Lighting Company As part of its policy of continuous research and product development, the company reserves the right to change or withdraw specifications without prior notice.

# ACCESSORIES

Dry / Damp location only							
Wet location r	requires alternate baffle.						
🗆 HCL-F3R	Honeycomb Louver w/ Diffusion Lens*						
	*(Not available for Warm Dim, Wet locations, or Airtight Housings)						
🗆 CGL-F3R	Clear Glass Lens* *(Not available for Warm Dim)						
	'INOT available for warm Limi						

# "(Not available for Warm Dim)

#### **FGL-F3R** Frosted Glass Lens SFL-F3R Soft Focus Lens □ FSFL-F3R Frosted Soft Focus Lens □ WDL-F3R Wide Distribution Lens\*

- \*(For use with 60° optic only)
- **FLSL-F3R** Frosted Linear Spread Lens

# **REPLACEMENT OPTICS**

Interchangeable optics accessible through fixture aperture.

Static W	hite	Warm Dim				
🗆 R0-50-15-S	15° optic	🗆 R0-50-20-W	20° optic			
🗆 R0-50-20-S	20° optic	🗆 R0-50-25-W	25° optic			
🗆 R0-50-25-S	25° optic	🗆 R0-50-40-W	40° optic			
🗆 R0-50-40-S	40° optic	🗆 R0-50-60-W	60° optic			
🗆 R0-50-60-S	60° optic					

## ALTERNATE BAFFLE ASSEMBLY (INCLUDES EFFECTS DEVICE)

ASSEMBLY		SHAP	E	RATING	TYPE		BAFFLE FINISH		EFFECTS DEVICE
RBA	-				F	-		-	
REPLACEMENT BAFFLE ASSEMBLY		F3R Rou F3S Squ	Jare	1 Dry / Damp 2 Wet* *(Requires suction cup to service or aim & focus)	F Fixed		WH White BK Black PR Primer AU Cashmere Gold AG Satin Silver BB Bumt Bronze CF Custom Finish * *[Consult Factory]		Leave blank for standard Soft Focus Lens CGL Clear Glass Lens * *(Not available for Warm Dim) FGL Frosted Glass Lens FSFL Frosted Soft Focus Lens WDL Wide Distribution Lens * *(For use with 60° optic only) FLSL Frosted Linear Spread Lens

# **REPLACEMENT SUCTION TOOL**

One included with every six fixtures designated Wet location.

□ F4-TOOL-SUCTION Allows for removal of Wet Location baffles

#### T-GRID ACCESSORY KIT

Supplied with ceiling thickness "T" and recommended for installations in T-Grid up to 1.5" tall. Available for ceiling thicknesses from 0.50" - 2.125".

#### □ TG-FX3-KIT

#### FURRING CHANNEL ACCESSORY KIT

Recommended for installations in furring channel. Available for ceiling thicknesses from 0.50" - 2.125".

# DHA-FC-KIT

#### HANGER BAR EXTENDER KIT

Extends hanger bars from 24.0" to 46.0" maximum. □ FRX-HBE-46 Extender, Hanger Bar

# **REPLACEMENT APPLIQUÉ**

DLA-APP-F3RT Round DLA-APP-F3ST Square

#### L LIGHTING COMPAN

[DATE OF REV: 02012024]

#### ©2024 Lucifer® Lighting Company

As part of its policy of continuous research and product development, the company reserves the right to change or withdraw specifications without prior notice.

# COLLADE SECONDADY MEDIA

SQUARE SECUNDARY MEDIA								
Dry / Damp location only								
Wet location requires alternate baffle.								
□ HCL-F3S Honeycomb Louver w/ Diffusion Lens*								
	*(Not available for Warm Dim, Wet locations, or Airtight Housings)							
CGL-F3S	Clear Glass Lens*							
	*(Not available for Warm Dim)							
FGL-F3S	Frosted Glass Lens							
SFL-F3S	Soft Focus Lens							
FSFL-F3S	Frosted Soft Focus Lens							
U WDL-F3S	Wide Distribution Lens*							
	*(For use with 60° optic only)							
FLSL-F3S	Frosted Linear Spread Lens							

# PERFORMANCE - 3000K

LUMEN	WATT-		10° OPTIC NO SOFT FOCUS LENS		15° OPTIC SOFT FOCUS LENS		20° OPTIC SOFT FOCUS LENS		25° OPTIC SOFT FOCUS LENS		40° OPTIC SOFT FOCUS LENS		60° OPTIC SOFT FOCUS LENS		PTIC RIBUTION
PACKAGE	AGE	DLVD	LPW	DLVD	LPW	DLVD	LPW	DLVD	LPW	DLVD	LPW	DLVD	LPW	DLVD	LPW
80S11A	11	-	-	1179	107	1259	114	1211	110	1098	100	1172	107	949	86
80S15A	15	1022	93	1594	106	1696	113	1634	109	1476	98	1583	106	1283	86
80S21A	21	-	-	2158	103	2304	110	2216	106	2006	96	2153	103	1731	82
90S11A	11	-	-	1013	92	1082	98	1040	95	943	86	1007	92	815	74
90S15A	15	881	80	1369	91	1457	97	1404	94	1268	85	1360	91	1102	73
90S21A	21	-	-	1854	88	1979	94	1904	91	1723	82	1850	88	1487	71
97S11A	11	-	-	889	81	950	86	913	83	828	75	884	80	716	65
97S15A	15	760	69	1202	80	1279	85	1233	82	1113	74	1194	80	968	65
97S21A	21	-	-	1628	78	1738	83	1672	80	1513	72	1624	77	1306	62
90W15AL (27K-18K)	15	-	-	-	-	1031	69	1001	67	928	62	992	66	814	54
90W15AD (30K-18K)	15	-	-	-	-	1031	69	1009	67	934	62	1000	67	823	55

OUTPUT MULTIPLIER								
ССТ	CCT SCALE							
2400K	0.85							
2700K	0.97							
3000K	1.00							
3500K	1.03							
4000K	1.08							

MEDIA LIGHT LOSS FACTOR

MEDIA	LIGHT LOSS FACTOR
NO LENS	1.08
CGL	1.00
SFL	1.00
FGL	0.86
FSFL	0.80
FLSL	0.77
WDL	0.81
HCL	0.68

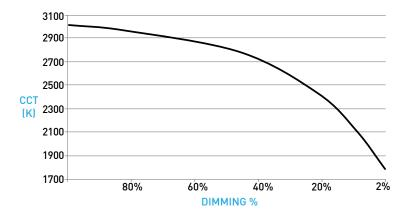
UNIFIED GLARE RATING
----------------------

10° OPTIC	15° OPTIC	20° OPTIC	25° OPTIC	40° OPTIC	60° OPTIC	85° OPTIC
NO LENS	SOFT FOCUS LENS	SOFT FOCUS LENS	SOFT FOCUS LENS	SOFT FOCUS LENS	SOFT FOCUS LENS	WIDE DISTRIBUTION LENS
>19	>19	<16	<16	<19	>19	>19

# WARM DIM PERFORMANCE - SOFT FOCUS LENS - 20° OPTIC

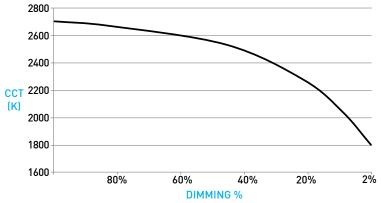
90W15AL	Full on	Dimmed	Dimmed	Dimmed	Dimmed	Dimmed	Dimmed
2700K - 1800K	100%	to 80%	to 70%	to 50%	to 20%	to 10%	to 2%
CCT (K)	2700	2650	2620	2520	2180	1950	1800
Light Output (Lm)	1031	684	599	428	171	85	17
Power (W)	15	12	10	8	3	1.5	0.3
Efficacy (LPW)	69	64	67	60	64	64	63

INCANDESCENT DIMMING PROFILE



# HALOGEN WARM DIM PROFILE

90W15AD 3000K - 1800K	Full on 100%	Dimmed to 80%	Dimmed to 70%	Dimmed to 50%	Dimmed to 20%	Dimmed to 10%	Dimmed to 2%
ССТ (К)	3000	2950	2920	2775	2375	2000	1800
Light Output (Lm)	1031	769	673	481	192	96	19
Power (W)	15	12	10	8	3	1.5	0.3
Efficacy (LPW)	69	64	67	60	64	64	63





luciferlighting.com

©2024 Lucifer<sup>®</sup> Lighting Company

As part of its policy of continuous research and product development, the company reserves the right to change or withdraw specifications without prior notice.

[DATE OF REV: 02012024]

# **DOWNLIGHT / HOUSING**

## \Lambda LED

Integral LED module design enables field service / replacement through housing aperture.

# OPTIC

Robust light engine with optimized optic pairing integrates Reflection, Refraction, and TIR offering 10°, 15°, 20°, 25°, 40° & 60° beams.

# C TRIMLESS MILLWORK SPACERS

Provided for Trimless Millwork installations; includes (1) 1/16" spacer and (5) 1/8" spacers.

# TRIM EXTENSION

Provided for -2 ceiling thickness; accommodates 2.125" max ceiling thickness.

## MICROFLANGE PROFILE

Features 0.30" flange. Thickness measures 0.06". Installed after ceiling is complete. Requires 3.375" diameter cutout. Wet location features integral silicone gasket.

# F TRIMLESS DRYWALL PROFILE

Installs totally flush with the ceiling with no visible trim. Appliqué includes screws for mounting and has 0.06" plaster stop. Not recommended for stucco applications.

## **G** MEDIA / LENS RETAINER

Fixture is limited to 1 effects device. Wet location effects device is sealed in place. Suction tool provided for removal of baffle with wet location. Lens retainer allows effects devices to be changed in Dry /Damp locations.

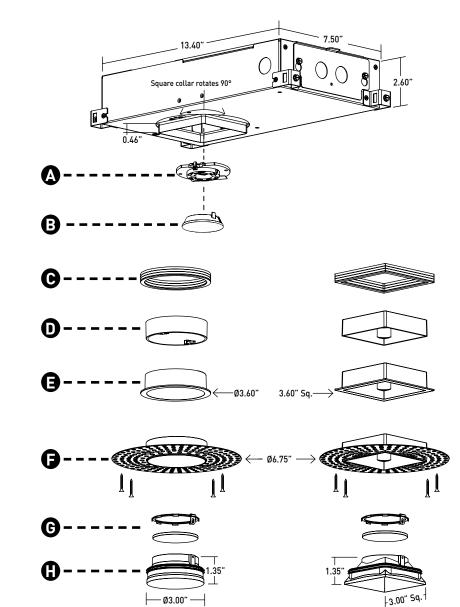
# ROUND BAFFLE

Die-cast removable baffle provides easy access to tilting mechanism and features 62° glare cutoff. Minimizes aperture glare and conceals view into housing; includes gasket.

# SQUARE TRANSITIONAL BAFFLE

Die-cast removable baffle provides easy access to tilting mechanism and features 62° glare cutoff. Transitions from square aperture at ceiling plane to round aperture at light source. Minimizes aperture glare and conceals view into housing; includes gasket.

# **DIMENSIONS / DRAWINGS**



LIGHTING COMPANY [DATE OF REV: 02012024] luciferlighting.com

©2024 Lucifer<sup>®</sup> Lighting Company

As part of its policy of continuous research and product development, the company reserves the right to change or withdraw specifications without prior notice.

# **DOWNLIGHT / HOUSING**

# IC HOUSING

- For IC ceilings.
- No setback from polycell spray foam insulation having max R-Value of 60 on all sides and top of housing.

# I NIC HOUSING

- Minimum 0.50" setback from combustible and non-combustible materials on all sides and top of housing.
- Minimum 3.00" setback from insulation material having max R-Value 30 on all sides and top of housing.
- Minimum 6.00" setback from polycell spray foam insulation having max R-Value 60.
- ADJUSTABLE HANGER BAR HEIGHT ACCESSORY Provided with ceiling thickness "T" and recommended for installations in T-Grid up to 1.5" tall. Hanger bars are installed to adjustable bracket. Allows housing to be raised and lowered; ceiling thickness remains 0.5" to 1.375" max.

APPLIQUÉ DETAIL

Appliqué for plaster floating directly to baffle.

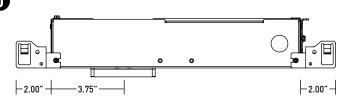
# **HOUSING NOTES**

- Do not install NON-IC housings in environments where ambient temperatures exceed 40°C (104°F). See table below for IC housings.
- Splice connections may be serviced from room side.
- Consult factory for spacing requirements for any installations exceeding R-Value 60.
- Hanger bars fitted to short side of housing or long side when TG accessory is specified; extend from 14.0" to 24.0", but may be field cut to accommodate narrow stud spacing. Can be extended up to 46" maximum with FRX-HBE-46 kit.
- Hanger bars and brackets add 4.00" max to the overall dimension, but are exclusive of the setback requirements.
- Housings for round trims feature a round aperture housing collar. Housings for square trims feature a square housing collar that rotates up to 90 degrees for fixture alignment. Housing collars accommodate ceiling thicknesses between 0.50" and 2.125".

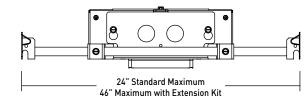
IC HOUSING MAX AMBIENT TEMPERATURE				
LUMEN PACKAGE	TEMPERATURE			
11W STATIC WHITE	40°C (104°F)			
15W STATIC WHITE	35°C (95°F)			
21W STATIC WHITE	25°C (77°F)			
15W WARM DIM	30°C (86°F)			

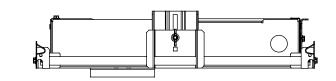



K



IC HOUSING FEATURES STRIP GASKETS









# TECHNICAL

# CONSTRUCTION

<u>Downlight</u>: Painted finishes are granulated powder coat. <u>Housing</u>: Aluminum and 22 Gauge galvanized steel. Extruded aluminum housing panel to act as heat-sink. <u>Appliqué</u>: Zinc alloy.

## STATIC WHITE LED

2-step MacAdam ellipse LED module available in 80+, 90+ and 97+ CRI configurations in color temperatures of 2700K, 3000K, 3500K and 4000K. 3-step MacAdam ellipse LED module available in 90+ CRI configuration in color temperature of 2400K. Average rated lamp life of 50,000 hours. LED and driver assemblies are field-replaceable.

# WARM DIM LED

3-step MacAdam ellipse warm dim LED module available in 90+ CRI configuration. 3000K or 2700K at full brightness, warming to 1800K at full dim. Average rated lamp life of 50,000 hours. LED and driver assemblies are field-replaceable.

#### LISTING

cTUVus listed to UL2108 standard for Dry / Damp and Wet locations. CCEA, Airtight and Title 24 JA8-2022 Listed.

#### **BUY AMERICAN ACT**

All Fraxion3 Slim Fixed configurations are Buy American Act compliant.

#### DECLARE

LBC Red List Approved.

# WEIGHT

Fixture - 1.8 lbs

### LIMITED WARRANTY

Manufacturer's 1-year warranty guarantees product(s) listed to be free from defects in material and workmanship under normal use and service. 5-year warranty on LED to operate with 70% of the original flux and remain within a range of 3 duy. Warranty period begins from the date of shipment by Seller. Consult website for full warranty terms and conditions.

### CHANGE LOG

- 1. 01/12/2021: ADDED 2200K, 2700K-1800K WARM DIM AND 10 DEGREE OPTIC OFFERINGS.
- 2.04/30/2021: REMOVED QUICK SHIP.
- 3. 10/17/2022: REMOVED 90W13A 3200K-1800K WARM DIM AND ADDED 90W12A 3000K-1800K WARM DIM.
- 4.10/17/2022: UPDATED MAX AMBIENT TEMPERATURE TABLE.
- 5.04/26/2023: ADDED DECLARE LBC RED LIST APPROVED.
- 6.08/07/2023: ADDED NEW LED AND OPTIC OFFERINGS. REMOVED 2200K OFFERING.
- 7.02/01/2024: ADDED 2400K OFFERING.





©2024 Lucifer® Lighting Company

As part of its policy of continuous research and product development, the company reserves the right to change or withdraw specifications without prior notice.

[PH] +1-210-227-7329 pg. 7 [FAX] +1-210-227-4967